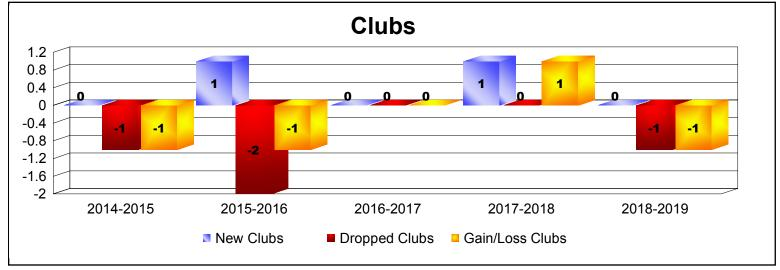
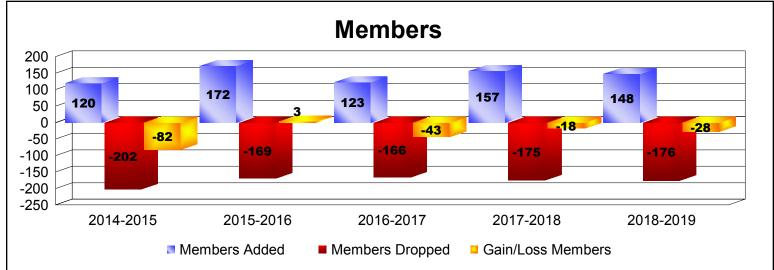
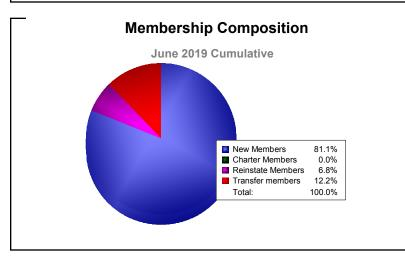
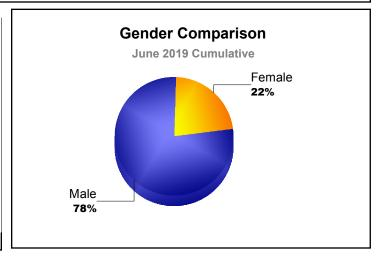
District 103SE As of June 2019 Cumulative

Year	New Clubs	Dropped Clubs	Gain/ Loss Clubs	New Members	Charter Members	Reinstate Members	Transfer Members	Total Member Added	Total Members Dropped	Gain/ Loss Members
2014-2015	0	-1	-1	96	0	1	23	120	-202	-82
2015-2016	1	-2	-1	125	21	2	24	172	-169	3
2016-2017	0	0	0	98	1	8	16	123	-166	-43
2017-2018	1	0	1	108	22	5	22	157	-175	-18
2018-2019	0	-1	-1	120	0	10	18	148	-176	-28
Average	0	-1	0	109	9	5	21	144	-178	-34









MBR0065 Page 1 of 1 10/3/2019 3:07:54PM